


Planting manual Groasis Waterboxx[®] plant cocoon - Groasis has been designated as National Icon by the Dutch Government for being one of the 3 most innovative projects of The Netherlands





 In order to grow vegetables you must make 2 holes of each 4,7 mm diameter



 For the combination of a tree and a watermelon you must also make 2 holes of each 4,7 mm



3. Put the wick in from the inside and pull it with a pliers



4. Place 2 wicks



 DAY 1: Make the planting hole 15 cm (6") deep do not dig deeper leave the capillary canal structure below it intact




 DAY 1: Put 40 liters (10 gallons) of water if the soil has no water holding capacity put 20 liters if it has



7. DAY 2: Open the soil to let oxygen enter



8. After a few hours you can start to plant



9. Plant two vegetable plants in the center / or plant one tree and one vegetable plant in the center



10. During the first 4 weeks fill only 1 time max 4 liters (1 gallon) of water otherwise the vegetables will drown



11. You can also plant one tree and one watermelon at the same time



12. After 4 weeks you fill the box completely, and you repeat that each month



13. Grow bunches with over 25 tomatoes



14. Producir deliciosa paprika orgánica



15. A high crop of sweet melons per each Groasis Waterboxx[®]



Planting manual Groasis Waterboxx[®] plant cocoon - Groasis has been designated as National Icon by the Dutch Government for being one of the 3 most innovative projects of The Netherlands

19.

24.





16. Orange peppers are not only delicious but also beautiful



Eggplant – Zucchini planting design 21.



17. Grow your own pumpkins to make soup or for an unforgettable Halloween party

18.

23.

28.

Delicious fantastic tasting

cost neutral

watermelons make tree planting



The pruning of tomatoes and cucumber

22.



27. Pieter Hoff wishes you a fantastic success with the Groasis Waterboxx[®]



The pruning of pepper and paprika

Every growing season you should take out the wicks, wash in a washing machine at + 40°C with detergent, then rinse well, and reinstall






Planting instruction online

The pruning of sweet melons

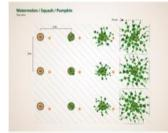
You will have at least 2 to 4

sugar content

watermelons with a 50% higher



20. 1 Cucumbers - tomatoes watermelon - sweet melon planting design



- 25. The pruning of water melons

26. Cool greenhouse design